



Wireless mortise lock LEB – mobile enabled LE – standard



Overview

The Schlage® LE wireless mortise lock is designed to affordably extend electronic access control deeper into the building beyond traditional perimeter and high security openings. And now Schlage offers the LE wireless lock with a mobile enabled option that gives users the security and convenience of using a smart device to gain access¹.

LE wireless locks simplify installation by combining the lock, credential reader, door position sensor, and request-to-exit switch all in one unit. Installation requires only minor modifications to existing mechanical mortise prep with no wires to run to the lock or additional components necessary.

LE wireless locks can be set up and configured wirelessly with a connected smartphone or tablet - no proprietary device needed. With the ENGAGE™ cloud-based web and mobile apps, it's easy to configure lock settings, add users, and view audits and alerts from virtually anywhere. And using the built-in Wi-Fi® allows for automated daily updates to lock configuration and user access rights.

The open architecture design allows for advanced capabilities including networked real-time communication. Using the ENGAGE Gateway and an integrated solution from one of our physical access control software (PACS) providers, ² Schlage offers organizations the freedom to use the solution of their choice.

The LE is ideal for office and suite entries, conference rooms, common area doors, resident units, and sensitive storage areas with mortise door prep. LE suites with most Schlage L Series decorative levers, keyways, and finishes, providing attractive options to meet the requirements of nearly any environment.

- 1 Use of mobile credential on the LEB mobile enabled lock is dependent on availability of compatible mobile credential
- 2 Integration with LEB mobile enabled wireless locks required for operation. For information on PACS providers and their capabilities visit us.allegion.com/alliances.
- 3 Door position switch requires additional prep for mortise deadbolt (MD) applications

Features and benefits

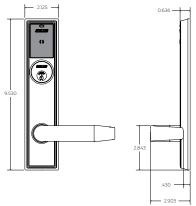
- Ready for the future with the ability to read Bluetooth (LEB) and NFC (LE, LEB) mobile credentials
- Available with indicator, interior push button, or deadbolt for storeroom, privacy, apartment, and office applications
- Wireless configuration from connected smart phones and tablets
- Built-in Wi-Fi® enables automated daily updates sent directly from host software
- Networked real-time communication available with the ENGAGE Gateway and PACS provider solutions
- Designed to be easy to install, connect, manage, and use
- Innovative integrated door position switch requires no additional door prep³
- Weather-resistant design for use on perimeter doors
- Suites with mechanical L Series with 31 levers and two knobs
- Up to 2 years of battery life

CYBERSECURITY

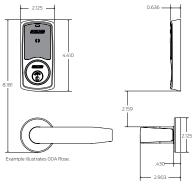
Learn about Allegion's commitment

Exterior of the lock

Addison

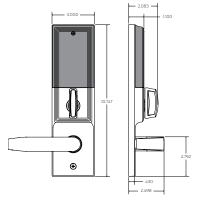


Greenwich

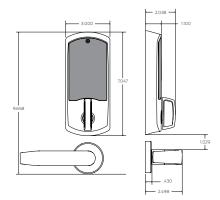


Interior of the lock

Addison



Greenwich



Users	Up to 5,0001				
Audits	Up to 2,000 ²				
Credential verification time ³	Smart and proximity: ≤ 1 second Mobile: mobile device dependent				
Visual communications	Exterior LED (red, amber, green); Interior LED (red, green)				
Audible communications	Audible indicator (field configurable)				
Communication standards	 2.4 GHz Wi-Fi® (IEEE 802.11b/g/n) WPA2, WPA, WEP, 802.1x Bluetooth® low energy (version 4.2) Transport Layer Security (TLS) version 1.2 Advanced Encryption Standard (AES), 256-bit 				
Gateway communication range	Up to 30' in typical building environments. A detailed site survey is recommended using the ENGAGE Test Kit (TKE). Reference ENGAGE $^{\text{\tiny{M}}}$ Gateway Data Sheet for additional detail.				
Wake-Up on Radio	Responds to command from host in less than 5 seconds when linked to ENGAGE Gateway (requires PACS provider system)				
Data rate:	54 Mbps via Wi-Fi				
Connectivity options	 Mobile device (send updates at the lock) Wi-Fi access point (automatic daily updates⁷) No-Tour with MT20W enrollment reader and smart credentials ENGAGE Gateway (real-time communication) RS-485 to ACP or IP to host 				
Battery life ⁴	Uses 4 AA batteries Up to 2 years				
Operating temperature	Exterior: -31° to 151°F (-35° to 66°C) Interior: 32° to 120°F (0° to 49°C) (battery)				
Operating humidity	0 - 100% non-condensing				
Certifications	ANSI/BHMA A156.25-2013 (Indoor/Outdoor), ANSI/BHMA A156.13-2012, Series 1000, Grade 1, UL 294, ULC S319, UL10C (3-hour fire rated), FCC Part 15, IC RSS-210, ADA, RoHS, ICC ANSI A117.1, FL3905,FL12400 and FL14482				

Chassis/functions

- MS mortise with indicator:
- Storeroom
- MB mortise with push button:
- Privacy
- Office
- Apartment
- MD mortise deadbolt:
- Privacy
- Apartment

Note: All functions available for LEB and LE Series

Available status signals

- Request-to-exit
- Door position
- Interior cover tamper⁵
- Battery status
- Lock/unlock status⁶
- Communication status⁵
- Deadbolt position status (MD only)⁵
- Interior pushbutton status (MB only)⁵

Flexible solutions

LE wireless locks offer connectivity options to fit any size budget or business.

- Mobile
- 2 Wi-Fi
- 3 Real-time with ENGAGE Gateway
- 4 No-Tour with MT20W

ENGAGE™ cloud-based web and mobile applications



The ENGAGE cloud-based web and mobile applications deliver simple and convenient site set-up with basic access management for users and locks. Please refer to the ENGAGE data sheet for additional detail.





- Maximum database storage capacity of lock. Can vary by access control software database capacity.
- Maximum audit storage capacity of lock. Can vary by access control software audit storage capacity.
- Response time does not include latency time of host when linked with an ENGAGE Gateway or when using No-Tour
- Assuming indoor application, default settings, 80 actuations, interior LED disabled and one Wi-Fi update per day.
- 5 Consult your access control software provider for specific scope of support.
- Software indicates lock/unlock status based on sequence of events.
- Daily update will occur within 24 hours as scheduled by the host

Mechanical sp	ecifications
Chassis	MS mortise with LED indicator; MB mortise with push button and LED; MD mortise with deadbolt and LED
Handing	Handed to order, field reversible
ANSI standard (Meets or exceeds)	ANSI/BHMA A156.25-2013 (Indoor/Outdoor) ANSI/BHMA A156.13-2012, Series 1000, Grade 1 With interchangeable core cylinders: Grade 2 Security
Door thickness	Standard: 1 ³ / ₄ " (44 mm) Optional: 1 ³ / ₄ " (44 mm) to 2 ¹ / ₄ " (57 mm) optional (SFIC limited to 2" max)
Backset	Standard: 2 ³ / ₄ " (70mm)
Latch bolt	Standard: 3/4" (19 mm) throw stainless steel latch bolt with anti-friction tongue
Deadbolt	Standard: 1" (25 mm) throw stainless steel deadbolt
Levers	Forged brass or bronze
Strike	Standard: ANSI $1^{1}/_{4}$ " x $4^{7}/_{8}$ " (32 mm x 124 mm) x $1^{3}/_{16}$ " (30 mm) curved lip strike with dust box Optional: Additional strike lip lengths and ANSI strike box available
Cylinder and keys	Standard: Patented Schlage 6-pin Everest 29 S123 keyway. Additional keying options available: Conventional and interchangeable cores, master keying, and grand master keying. Compatible with competitor cylinders and cams that support the L9000 Series.
Armored front	1 ¹ / ₄ " x 8" x ⁷ / ₃₂ " (32mm x 203 mm x 6 mm) only

Compatible cylinders	Mortise cylinder	Full size interchangeable core - FSIC	Small format interchangeable core - SFIC		
With cylinder	P, Z	R	G		
Less cylinder	L	J*	B*		
Construction core	_	Т	Н		
Disposable core	_	_	BDC		

^{*}Sold with cylinder housing - less core.

Note: Available in formats to support residential customers – 5-pin cylinder with C keyways. Need to specify keyway and pinning needs. Standard if not specified – P, 6-pin Everest 29 with S123 keyway.

LE to LEB Retrofit Kits

Retrofit kits are available allowing the upgrade of existing LE locks to the LEB model, enabling them to read BLE mobile credentials.

- Kit includes: Complete interior escutcheon with PCBA*
- * Kit requires reuse of exterior of lock, lock chassis, existing levers/spring cages, battery cover, mounting screws and interior mounting plate.

Multi-technology r	reader specifications
Credential technologies	Proximity (125 kHz), Smart (13.56 MHz), Bluetooth Low Energy (BLE) (2.4 GHz), and Near Field Communication (NFC)
Standards	ISO standard 15693 and ISO 14443
Maximum read range	Proximity: up to 1.25" Smart: up to .75" Bluetooth Low Energy: up to 15' NFC: mobile device dependent
Proximity credential compatibility	Compatibility: Schlage®™, ISONAS™, HID®, GE/CASI ProxLite®, AWID® and LenelProx® Schlage credential style formats: Clamshell, ISO card, ISO card with magnetic stripe, keyfob, thin keyfob, PVC adhesive disk
Smart credential compatibility ¹	Secure sector compatibility: Schlag MIFARE Classic®, Schlage MIFARE Plus®, Schlage MIFARE® DESFire® EV1 and EV2 with PACSA CSN only compatibility: DESFire, HID iClass®, Inside Contactless Pico Tag®, MIFARE, MIFARE DESFire EV1 and EV2, ST Microelectronics®, Texas Instruments Tag-It®, Phillips I-Code® Schlage credential style formats: Clamshell, ISO card, ISO card with magnetic stripe, keyfob, thin keyfob, wearable wristband, PVC adhesive patch
Mobile credential compatibility	Schlage Mobile Access Credential with Bluetooth ² , Integrated PACS mobile credential with Bluetooth ³ , NFC-enabled mobile devices ⁴

 $^{^{\}rm 1}$ $\,$ No-Tour applications require a 1K Byte Schlage smart credential

² Supported through ENGAGE

Dependent on PACS provider capabilities. Visit us.allegion.com/alliances for more information

⁴ See minimum supported guidelines

Ordering information

LEB- MS-GRW-P-07-626-00A-17-612-00A-LH-10-136-134-S123

es	s/ no	Je Je	er De	ਹ Outside		Inside (optional)		ھ	<u>ā</u>	or SS	Ε	al		
Seri	Chassi functi	St	Cylinc tyl	Lever style	Finish	Rose (GRW only)	Lever style	Finish	Rose (GRW only)	Handir	Strike	Do thickne	Key syste	Addition option
1	2	3	4	5	6	7	8	9	10	11	12	13	14	15

Selections correspond with the numbers above

Standards options are indicated in bold. See price book for specific configuration options.

1 Series / 2 Chassis/Function			
LEBMS	Mobile enabled mortise with		
	indicator only		
LEBMB	Mobile enabled mortise with interior		
	push button		
LEBMD	Mobile enabled mortise with		
	deadbolt		
LEMS	Mortise with indicator only		
LEMB	Mortise with interior push button		
LEMD	Mortise with deadbolt		

Prior to ordering LEB mobile enabled wireless locks please confirm integration status of lock with preferred PACS provider. Integration is required for lock operation within a PACS solution. For information on PACS providers and their capabilities visit us.allegion.com/alliances.

3	Style
GRW	Greenwich (sectional)
ADD	Addison (escutcheon)
4	Cylinder type
Р	Conventional, 6 pin / keyed 5

See price book for other mortise cylinder, SFIC, FSIC and Less Cylinder options.

	3			
5/8	Lever style			
Available in 31 levers and two knob styles including most				
M Series de	corative lever options. Examples:			
03	Suites with Tubular			
06	Suites with Rhodes			
07	Suites with Athens			
17	Suites with Sparta			
LAT	Latitude			
6/9	Finish			
626	Satin chrome			
605	Bright brass			
606	Satin brass			
612	Satin bronze			
619	Satin nickel			
622	Matte black			
625	Bright chrome			
643e	Aged bronze			
626AM	Satin chrome antimicrobial			
7/10	Rose (GRW style only)			
00A	2 1/8" (54 mm) diameter			
00B	2 ⁹ / ₁₆ " (65 mm) diameter			
00C	2 5/8" (66 mm) diameter with bevel			
	(not available in 612 finish)			

MER and AVA decorative rose options are also available, but only with MER and ACC lever styles. Inside rose will default to outside unless specified.

11	Handing	
RH	Right hand	
LH	Left hand	
RHR	Right hand reverse	
LHR	Left hand reverse	
Defaulted to Right Hand, if not specified. The chassis can be changed in the field, with some exceptions. See pricebook for additional details.		
12	Strike plate/lip length	
10-136	13/16" lip length (MS and MB)	

10-072 13/16" lip length (MD)

Additional lip length options $^{7}\!/_{8}"$ to 1 $^{3}\!/_{4}".$ See price book for details.

13	Door thickness
134	13/4" (44 mm)

Optional: $1^{3}/4^{11}$ (44 mm) to $2^{1}/4^{11}$ (57 mm). 2" maximum door thickness on SFIC cylinders. See price book for additional details.

14 Keying type S123 Everest 29

See price book for other available keyway options including restricted keyways in Primus XP high security cylinders and master keying

15 Additional options

Finishes



Bright brass



Satin bronze





Aged bronze











Bright chrome



Satin chrome



626AM Satin chrome with antimicrobial

Allegion, the Allegion logo, ENGAGE technology, the ENGAGE technology logo, Schlage and the Schlage logo are trademarks of Allegion plc, its subsidiaries and/or affiliates in the United States and other countries. All other trademarks are the property of their respective owners.

About Allegion

Allegion (NYSE: ALLE) is a global pioneer in safety and security, with leading brands like CISA®, Interflex®, LCN®, Schlage®, SimonsVoss® and Von Duprin®. Focusing on security around the door and adjacent areas, Allegion produces a range of solutions for homes, businesses, schools and other institutions. Allegion is a \$2 billion company, with products sold in almost 130 countries. For more, visit www.allegion.com.



© 2020 Allegion 011389, Rev. 9/20 www.allegion.com/us