



۲

SCHLAGE

Overview

Wireless lock with

ENGAGE[™] technology

NDE

The Schlage® NDE wireless cylindrical lock with ENGAGE™ technology is designed to affordably extend electronic access control deeper into the building beyond traditional perimeter and high security openings. Whether commercial real estate, K-12, higher education, assisted living, medical offices, or multi-family, nearly any facility can benefit from the enhanced security, efficiency, and convenience of upgrading to electronic credentials.

NDE wireless locks simplify installation by combining the lock, credential reader, door position sensor and request-to-exit switch all in one unit. NDE wireless locks utilize standard ND cylindrical door prep and can be installed in minutes with only a Phillips screwdriver; no need to install additional components, drill holes or run wires to each opening. NDE suites with the most popular Schlage ND levers, keyways, and finishes, providing attractive options to meet the requirements of nearly any facility. NDE is ideal for office and suite entries, conference rooms, common area doors, resident units, and sensitive storage areas with a cylindrical door prep.

Built-in Bluetooth® enables NDE wireless locks to connect directly to smart phones and tablets; no need for a proprietary handheld device for set-up and configuration. And with built-in Wi-Fi, NDE locks can connect directly to an existing Wi-Fi network enabling automatic updates to lock configuration and user access. With the ENGAGE cloud-based web and mobile apps, it's easy to configure lock settings, add users, and view audits and alerts from anywhere.

For advanced capabilities including networked real-time communication with the ENGAGE™ Gateway, NDE wireless locks can be managed with software from one of our access control alliance members. For additional details, please refer to the NDE Integrations found in the Alliances menu on our website at us.allegion.com.

NDE wireless locks are compatible with most proximity and smart credentials including those from Schlage and apti Q^{M} .

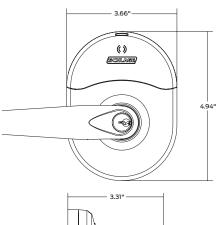
Features and benefits

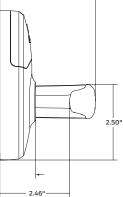
- Designed to be easy to install, connect, manage, and use
- Fits mechanical ND door prep with no additional holes
- Installs in minutes with only a Phillips screwdriver
- Weather resistant design for use on perimeter doors
- Lever handing is field reversible in seconds; no tools required
- Innovative integrated door position sensor requires no additional door prep
- Built-in Bluetooth[®] enables wireless configuration from smart phones and tablets
- Built-in Wi-Fi[®] enables automatic daily updates sent directly from host software
- Enables networked real-time communication with the ENGAGE Gateway and software alliances
- Up to 2 years of battery life
- Compatible with major brands of key systems
- ANSI/BHMA A156.25 (Indoor/Outdoor), ANSI/BHMA Grade 1, UL 294, UL10C, FCC Part 15, ADA, RoHS, Industry Canada (IC)

()

۲

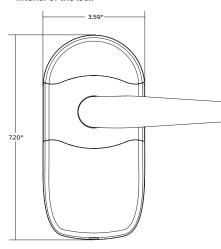
Exterior of the lock





Interior of the lock

۲



		2.80"-		1
5.03"	0			
_			95"	- 1.18
				1

Schlage • NDE

NDE wireless lock specifications					
Users	Up to 5,000 ¹				
Audits	Up to 2,000 ²				
Credential verification time	≤ 1 second ³				
Visual communications	LED (red, amber, green)				
Audible communications	Audible indicator (field configurable)				
Communication standards	 2.4 GHz Wi-Fi® (IEEE 802.11b/g) WPA2, WPA, WEP, 802.1x Bluetooth low energy (version 4.0) Transport Layer Security (TLS) version 1.0 Advanced Encryption Standard (AES), 256-bit 				
Communication range	Up to 100 ft.				
Wake-Up on Radio	Responds to command from host in less than 5 seconds when linked to ENGAGE Gateway (requires alliance member software)				
Data rate	24 Mbps via Wi-Fi				
Connectivity options	 Mobile (send updates at the lock) Wi-Fi access point (automatic daily updates ⁹) No-Tour with MT20W enrollment reader and smart credentials ENGAGE Gateway (real-time communication) RS-485 to ACP or IP to host 				
Battery life	Up to 2 yrs with 4 AA batteries ⁴				
Operating temperature	Exterior: -31º to 151ºF (-35º to 66ºC) Interior: 32º to 120ºF (0º to 49ºC) (battery)				
Operating humidity	0 - 100% non-condensing				
Certifications	ANSI/BHMA A156.25-2013 (Indoor/Outdoor), ANSI/BHMA A156.2-2011, Series 4000, Grade 1, UL 294, UL 10C, CSA C22.2 No. 205-M1983, FCC Part 15, IC RSS-210, ADA, RoHS, ICC ANSI A117.1				

Available status signals Storeroom with Request-to-exit

0	connectivity options to fit
 Request-to-exit 	2
 Door position 	any size budget or business.
 Interior cover tamper⁵ 	1 Mobile
 Magnetic tamper 	2 No-Tour with MT20W
 Battery status 	3 Wi-Fi
 Lock/unlock status⁶ 	3 101-61
 Communication status⁵ 	4 Real-time with
- commonication states	ENGAGE Gateway

ENGAGE™ cloud-based web and mobile applications

Functions

Vandlgard®

.

Flexible solutions

NDE wireless locks offer

The ENGAGE cloud-based web and mobile applications deliver simple and convenient site set-up with basic access management for users and locks. ^{1,3} Please refer to the ENGAGE data sheet for additional detail.



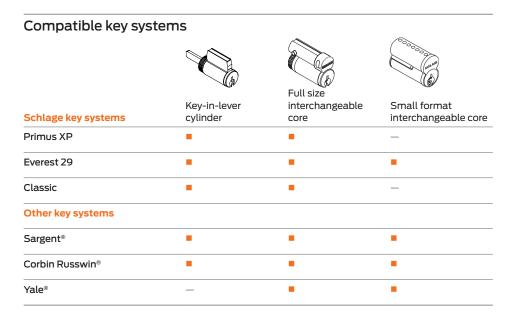
- ¹ Maximum database storage capacity of lock. Can vary upon access control software database capacity when linked with an ENGAGE Gateway RS-485 to ACP.
- ² Maximum audit storage capacity of lock. Can vary upon access control software audit storage capacity when linked with an ENGAGE Gateway RS-485 to ACP.
- ³ Response time does not include latency time of host when linked with an ENGAGE Gateway or when using No-Tour.
- Assuming indoor application, 13.56 MHz CSN credential, 100 actuations and one Wi-Fi update per day. 4
- Consult your access control software provider for specific scope of support.
- Software indicates lock/unlock status based on sequence of events.
- When using the ENGAGE cloud-based access management software.

۲

۲

Mechanical specifications

Cylindrical			
Right-handed from factory. Field reversible in seconds (no tools required)			
ANSI/BHMA A156.25-2013 (Indoor/Outdoor) ANSI/BHMA A156.2-2011, Series 4000, Grade 1			
Standard: 1 5/8" - 2" (41mm - 51mm) only			
Standard: 2 ³/4" (70mm) Optional: 2 ³/8" (60mm)			
Standard: 1/2" (12mm) throw deadlatch (steel) Optional: 3/4" (19mm) throw anti-friction deadlatch available for pairs of fire doors			
Pressure cast zinc, plated			
Standard: 1 ³/16" lip, ANSI, DPS, 1 1/4" x 4" Optional: Additional strikes, lip lengths and ANSI strike box available			
Standard: Schlage 6-pin Everest 29 S123 keyway cylinder with two patented keys. Additional keying options available, including standard and interchangable cores, competitor brands, master keying and grand master keying			



Cylinder options (How to order)						
Cylinder	Order Suffix	Description				
$\begin{bmatrix} \\ \\ \\ \\ \\ \end{bmatrix}$	LD SAR	Sargent® Key-in-Lever				
8	JD SAR	Sargent Full Size Interchangeable Core 6-pin Cylinder				
8	JD C06	Corbin Russwin Full Size Interchangeable Core 6-pin Cylinder				
8	JD YA6	Yale Full Size Interchangeable Core 6-pin Cylinder				

Multi-technology reader specification				
Frequency	125 kHz proximity and 13.56 MHz smart credential			
Standards	ISO standard 15693 and ISO 14443			
Maximum read range	Up to 1.25" on 125 kHz proximity, up to 0.75" on 13.56 MHz smart credential			
125 kHz proximity credential compatibility	Compatibility: Schlage [®] , XceedID [®] , HID [®] , GE/CASI Pr AWID [®] and LeneIProx [®] Schlage credential style formats: Clamshell, ISO ca with magnetic stripe, keyfob, thin keyfob and PVC adl			

Benefits of NDE multi-technology readers:

- Reads both proximity (125 kHz) and smart (13.56 MHz) technologies with single device
- NDE multi-technology readers are NFC compatible¹ and enable use with Schlage or aptiQ mobile credentials credentials
- Allows end user to migrate to more secure credentials over time and as budgets permit

	Up to 1.25" on 125 kHz proximity, up to 0.75" on 13.56 MHz smart credential			
Maximum read range				
125 kHz proximity credential compatibility	Compatibility: Schlage [®] , XceedID [®] , HID [®] , GE/CASI ProxLite [®] , AWID [®] and LenelProx [®] Schlage credential style formats: Clamshell, ISO card, ISO card with magnetic stripe, keyfob, thin keyfob and PVC adhesive disk			
13.56 MHz smart credential compatibility ²	 Secure sector compatibility: Schlage and aptiQ[™] MIFARE Classic[®], XceedID, Schlage MIFARE Plus[®], Schlage and aptiQ MIFARE[®] DESFire[®] EV1 with PACSA, Schlage and aptiQ mobile credentials. CSN only compatibility: DESFire, HID iClass[®], Inside Contactless Pico Tag[®], MIFARE, MIFARE DESFire EV1, ST Microelectronics[®], Texas Instruments Tag-It[®], Phillips I-Code[®] Schlage credential style formats: Clamshell, ISO card, ISO card with magnetic stripe, keyfob, thin keyfob, wearable wristband, mobile and PVC adhesive patch 			

¹ Refer to the Schlage/aptiQ mobile credential compatibility chart for a list of certified devices

010409_SC_NDE_Lock_Data_Sheet_082317.indd 11

()

۲

Ordering information

NDE- 80 - PD - SPA- 626										
es	Б	er 'e	Out	side	Ins	ide	chiet	ke	E	ils
Series	Functior	Lever cylinder	/le	sh	Lever style	sh	ickse latc	Strike	ā	tion eta
07	Fur	с	Leve	Finish	st	Finish	Ba and			Additio deta
										4
1	2	3	4	5	6	7	8	9	10	11

Selections correspond with the numbers above

Standards options are indicated in bold. See price book for specific configuration options.

3	Lever cylinder type	8	Backset and latch		
PD	Schlage 6-pin full cylinder	13-047	2 ³/4" backset, deadlatch,		
	book for other SFIC, FSIC and Less Cores options Compatible with Schlage, Sargent, Corbin and	See price b	square corner, 1 ¹ / ₆ " x 2 ¹ / ₄ " book for additional backset and latch options		
4/6	Lever style	9	Strike		
SPA	Sparta	10-130	1 ³ /16" lip, ANSI, DPS, no box,		
RHO	Rhodes		1 ¹ /4" x 4 ⁷ /8"		
ATH Athens		See price book for other available strikes			
Available v	with tactile surface	10	Dim (strike lip length)		
5/7	Finish	138	1 ³ / ₈ " non-standard lip length		
626 605	05 Bright brass		Enter only for non-standard strike lip lengths. See price book for other available non-standard lengths		
606	Satin brass	11	Additional details		
612 619	Satin bronze Satin nickel	S123	Everest 29		
622 Matte black		See price book for other available keyway options including			
625	Bright chrome	master key	ving		
643e	Aged bronze				
626AM	Satin chrome antimicrobial				

Lever styles

Standard cylinders shown, SFIC and FSIC also available.

.

Sparta

۲





Finishes Warm tone finishes

605




۲

643e Aged bronze

626

Cool tone finishes





Satin chrome with antimicrobial

Allegion, the Allegion logo, aptiQ, aptiQ mobile, Schlage, the Schlage logo, ENGAGE technology, the ENGAGE technology logo, and XceedID are trademarks of Allegion plc, its subsidiaries and/or affiliates in the United States and other countries. All other trademarks are the property of their respective owners.

About Allegion

Allegion (NYSE: ALLE) is a global pioneer in safety and security, with leading brands like CISA®, Interflex®, LCN®, Schlage®, SimonsVoss® and Von Duprin®. Focusing on security around the door and adjacent areas, Allegion produces a range of solutions for homes, businesses, schools and other institutions. Allegion is a \$2 billion company, with products sold in almost 130 countries. For more, visit www.allegion.com.

KRYPTONITE - LCN - (SCHLAGE) - STEELCRAFT - VON DUPRIN



© 2017 Allegion 010409, Rev. 08/17 www.allegion.com/us

۲